



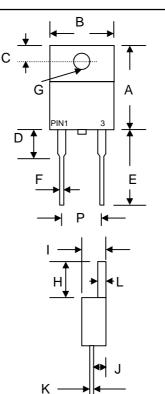
10A GLASS PASSIVATED ULTRAFAST RECTIFIER

Features

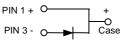
- Glass Passivated Die Construction
- Ultra-Fast Switching
- Low Forward Voltage Drop
- Low Reverse Leakage Current
- High Surge Current Capability
- Plastic Material has UL Flammability Classification 94V-O

Mechanical Data

- Case: TO-220A, Molded Plastic
- Terminals: Plated Leads Solderable per MIL-STD-202, Method 208
- Polarity: See Diagram
- Weight: 2.24 grams (approx.)
- Mounting Position: Any
- Mounting Torque: 11.5 cm-kg (10 in-lbs) Max.
- Lead Free: For RoHS / Lead Free Version, Add "-LF" Suffix to Part Number, See Page 4



TO-220A					
Dim	Min	Max			
Α	13.90	15.90			
В	9.80	10.70			
С	2.54	3.43			
D	3.56	4.56			
Е	12.70	14.73			
F	0.51	0.96			
G	3.55 Ø	4.09 Ø			
Н	5.75	6.85			
I	4.16	5.00			
J	2.03	2.92			
К	0.30	0.65			
L	1.14	1.40			
Р	4.83	5.33			
All Dimensions in mm					



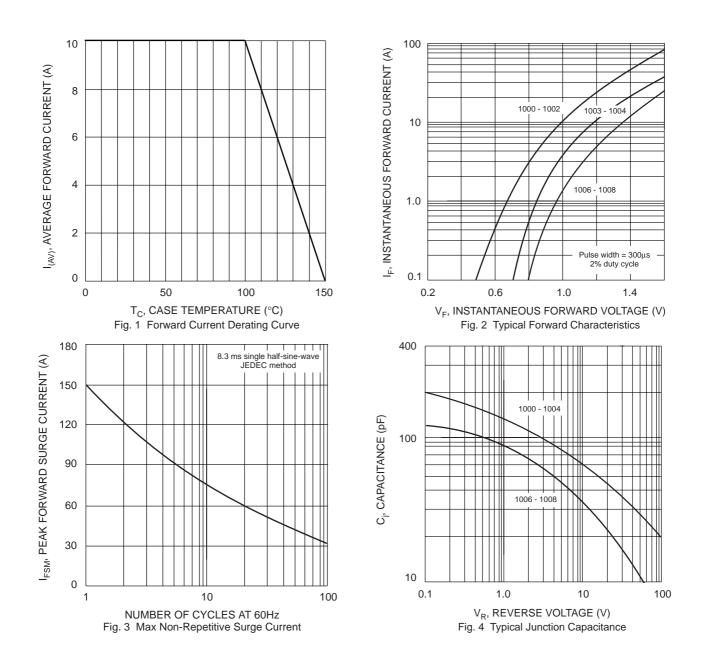
Maximum Ratings and Electrical Characteristics @T_A=25°C unless otherwise specified

Single Phase, half wave, 60Hz, resistive or inductive load. For capacitive load, derate current by 20%.


Characteristic	Symbol	UF 1000	UF 1001	UF 1002	UF 1003	UF 1004	UF 1006	UF 1008	Unit
Peak Repetitive Reverse Voltage Working Peak Reverse Voltage DC Blocking Voltage	Vrrm Vrwm Vr	50	100	200	300	400	600	800	V
RMS Reverse Voltage	VR(RMS)	35	70	140	210	280	420	560	V
Average Rectified Output Current $@T_c = 100^\circ$	C Io				10				А
Non-Repetitive Peak Forward Surge Current 8.3ms Single half sine-wave superimposed on rated load (JEDEC Method)	IFSM	150					A		
Forward Voltage $@I_F = 10A$	Vfm		1.0		1	.3	1	.7	V
Peak Reverse Current $@T_A = 25^{\circ}C$ At Rated DC Blocking Voltage $@T_A = 125^{\circ}C$	IDM	M 10 500			μA				
Reverse Recovery Time (Note 1)	trr	50 100			nS				
Typical Junction Capacitance (Note 2)	Cj	80 50			60	pF			
Operating and Storage Temperature Range	Тj, Tsтg			-(65 to +15	50			°C

Note: 1. Measured with IF = 0.5A, IR = 1.0A, IRR = 0.25A.

2. Measured at 1.0 MHz and applied reverse voltage of 4.0V D.C.



MARKING INFORMATION



WTE	= Manufacturer's Logo				
UF100x	= Device Number				
x	= 0, 1, 2, 3, 4, 6 or 8				
Polarity	= As Marked on Body				

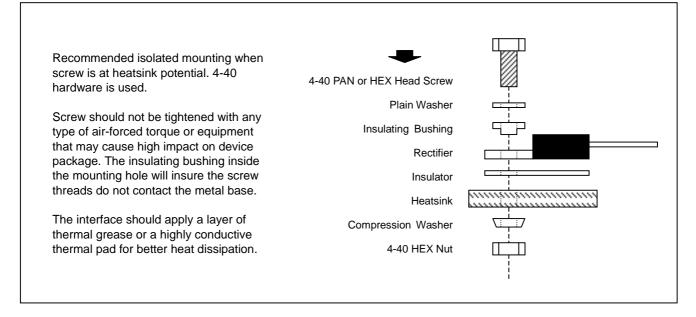
PACKAGING INFORMATION

BULK

Tube Size	Quantity	Inner Box Size	Quantity	Carton Size	Quantity	Approx. Gross Weight
L x W x H (mm)	(PCS)	L x W x H (mm)	(PCS)	L x W x H (mm)	(PCS)	(KG)
525 x 31 x 6	50	555 x 145 x 95	2,000	572 x 306 x 218	8,000	19.0

Note: 1. Anti-static tube, water clear color.

RECOMMENDED SCREW MOUNTING ARRANGEMENT



ORDERING INFORMATION

Product No.	Package Type	Shipping Quantity
UF1000	TO-220A	50 Units/Tube
UF1001	TO-220A	50 Units/Tube
UF1002	TO-220A	50 Units/Tube
UF1003	TO-220A	50 Units/Tube
UF1004	TO-220A	50 Units/Tube
UF1006	TO-220A	50 Units/Tube
UF1008	TO-220A	50 Units/Tube

1. Shipping quantity given is for minimum packing quantity only. For minimum order quantity, please consult the Sales Department.

2. To order RoHS / Lead Free version (with Lead Free finish), add "-LF" suffix to part number above. For example, UF1000-LF.

Won-Top Electronics Co., Ltd (WTE) has checked all information carefully and believes it to be correct and accurate. However, WTE cannot assume any responsibility for inaccuracies. Furthermore, this information does not give the purchaser of semiconductor devices any license under patent rights to manufacturer. WTE reserves the right to change any or all information herein without further notice.

WARNING: DO NOT USE IN LIFE SUPPORT EQUIPMENT. WTE power semiconductor products are not authorized for use as critical components in life support devices or systems without the express written approval.

Won-Top Electronics Co., Ltd. No. 44 Yu Kang North 3rd Road, Chine Chen Dist., Kaohsiung, Taiwan Phone: 886-7-822-5408 or 886-7-822-5410 Fax: 886-7-822-5417 Email: sales@wontop.com Internet: http://www.wontop.com

We power your everyday.